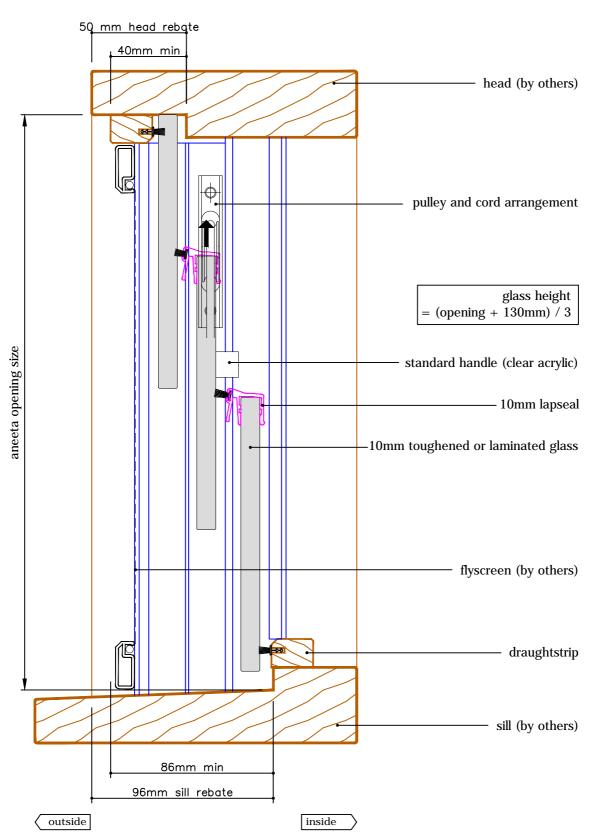
revision:

date: Jun 2013



3 pane servery 10mm sashless double hung in timber frames (middle pane moving - medium box)

with aluminium covers vertical section A-A



FSdF Alternative Option fixed drawing: VS 3P10 FSF T h - medium box

revision: 2

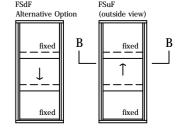
date: Jun 2013

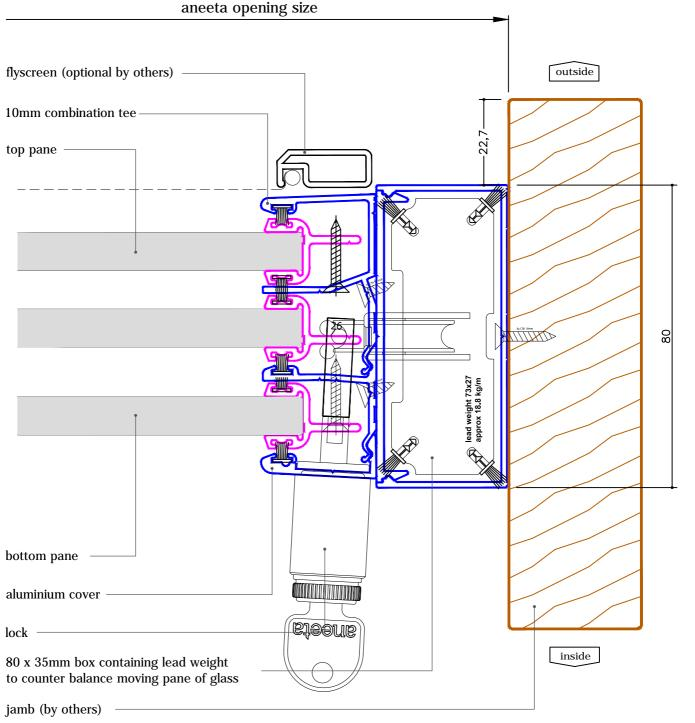


3 pane servery 10mm sashless double hung in timber frames (middle pane moving - medium box)

with aluminium covers horizontal section B-B

glass width = opening - 110mm





revision:

date: Jun 2013



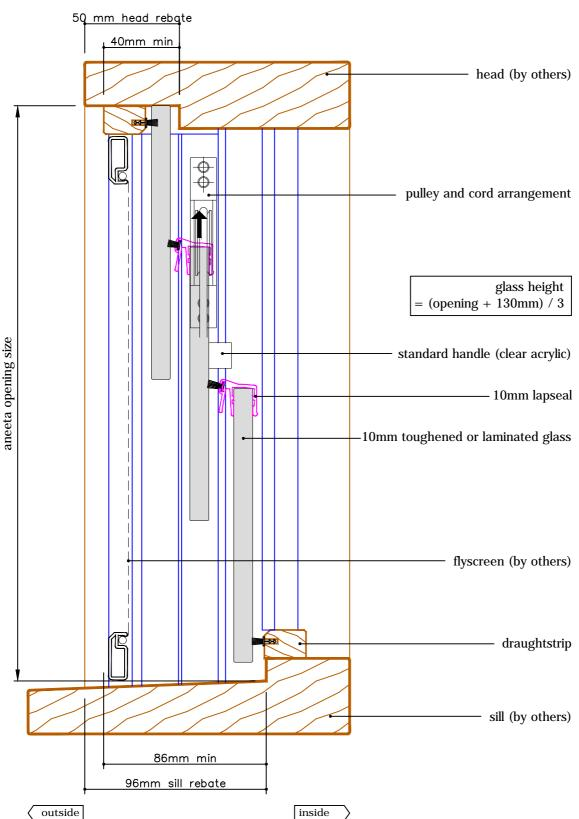
fixed

Alternative Option

fixed

3 pane servery 10mm sashless double hung in timber frames (middle pane moving - large box)

with aluminium covers vertical section A-A



drawing: VS 3P10 FSF T h - large box

revision:

date: Jun 2013

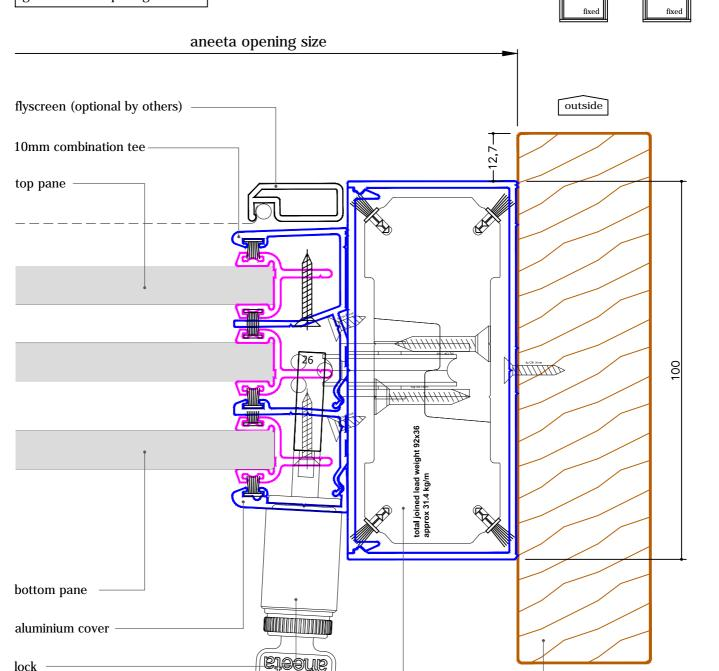


fixed

3 pane servery 10mm sashless double hung in timber frames (middle pane moving - large box)

with aluminium covers horizontal section B-B

glass width = opening - 130mm



100 x 45mm box containing lead weight to counter balance moving pane of glass

jamb (by others)

inside

revision:

date: Jun 2013



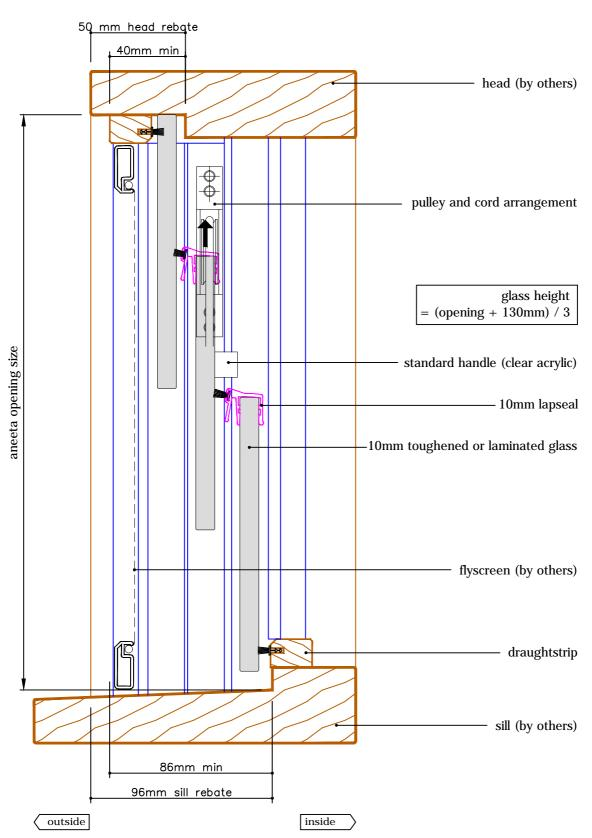
fixed

Alternative Option

fixed

3 pane servery 10mm sashless double hung in timber frames (middle pane moving - extra large box)

with aluminium covers vertical section A-A



drawing: VS 3P10 FSF T h - extra large box

revision:

date: Jun 2013



3 pane servery 10mm sashless double hung in timber frames (middle pane moving - extra large box)

with aluminium covers horizontal section B-B

glass width = opening - 192mm

